# Mayor's Round Table on

**Mental Health and Addictions** 

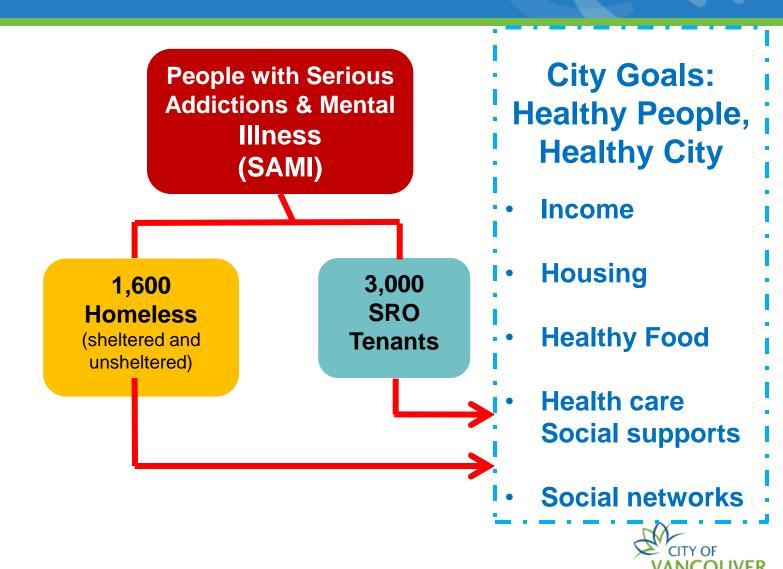
Addressing serious mental health and addictions and the health of our City

**October 2, 2013** 

**Media Resource Part 1** 



# Seriously Addicted & Mentally III (SAMI) Context



### Mental Health Crisis - 2013: Key Local Data

#### 1. Inadequate Treatment and Gaps in Care Continuum:

- A significant number of people with severe mental health and addiction issues do not have access to treatment needed
- Research: higher rate of victimization of SAMIs

#### 2. Increasing Crisis Levels:

• St. Paul's ER: 43% increase patients with severe mental illness and/or addiction since 2010

#### 3. Inappropriate 'Last Resort' Responses - VPD data:

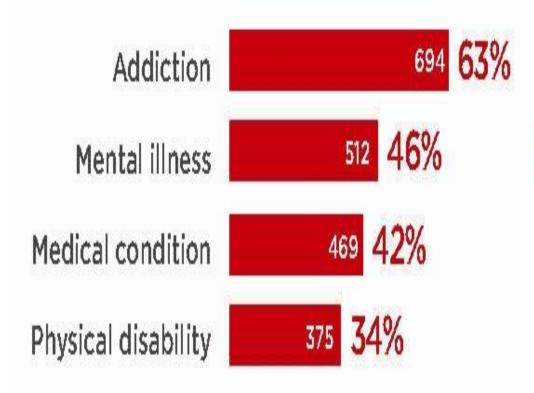
- VPD Section 28 Mental Health Act apprehensions: 5-fold increase in last few yrs & 23% increase in last yr (2,636 in 2012)
- Public Safety Risk: bystanders at risk vicious beatings, stabbings, shootings

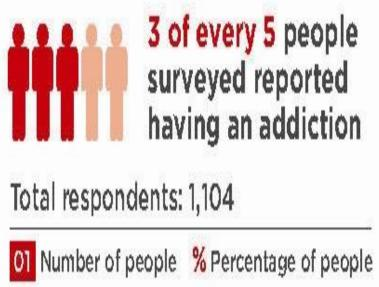
### Addressing the Crisis together: City / VPD / Vancouver Coastal Health

- 1. Increase ACT teams targeted to seriously ill patients
- 2. Increase supports at BC Housing supportive housing sites
- 3. Enhanced urgent care at a Vancouver Hospital for individuals in mental health crisis
- 4. 300 long-term and secure mental health beds



# Homeless Count 2013 City of Vancouver - Self Reported Status







### Mental Health Commission of Canada At Home/Chez Soi Vancouver

#### Homeless - Unmet Service Need at Baseline (2011) (n=497)

Variables	Unmet Service Need
Homeless duration - lifetime (>5yrs)	36%
Homeless duration - longest episode (>1yr)	59%
Multiple mental disorders (2 or more)	65%
Mental illness- less severe form (Major depression/PTSD/Panic disorder)	67%
Alcohol Dependence	31%
Substance dependence	66%
Suicidality (high/moderate)	49%
Contacts with policy only (no arrest)	63%
Participated in justice service program	15%
Forceful sexual activity (past 6 months)	9%

#### Mental Health Commission of Canada

At Home/Chez Soi Vancouver

Homeless- Mental Illness & Drug Use at Baseline (2011) (n=497)

Homeless- Mental Illness & Drug Ose at baseline (2011) (11–497)			
Psychiatric Diagnosis	Overall Prevalence	Drug Use	Overall Prevalence
Psychotic Disorder	53%	Poly drug use (two or	38%
Major Depressive Episode	40%	more)	
PTSD	26%	Daily use of any drug	25%
Manic or Hypo-manic	19%	Injection drug (IV) use	88%
Episode	1 7/0	Poly IV drug use (two or	32%
Panic Disorder	21%	more)	10 1001
Mood disorder with	17%	Median age of first drug use (IQR)	12-18%
psychotic feature Su		Substance dependence	58%
Two or more mental 52%		·	
disorders		Alcohol Dependence	24%
Three or more mental disorders	25%	Suicidality (High or moderate)	34%

# Inner City Homeless Youth - Vancouver: St Paul's Mental Health Program



#### Homeless - Estimate 400-700 street homeless youth

250 individuals with formal diagnosis:

- 50-70 individuals have early psychosis or schizophrenia, bipolar disorder
- Overrepresentation of fetal alcohol spectrum and neurocognitive deficits (e.g. processing speed and working memory)
- 60-70% also have substance use disorders and high levels of eating disorders, severe OCD, social anxiety, depression
- 30-40% have lived in foster care
- 50% have a history with law
- Only 10% have graduated high school



# The Hotel (SRO) Study UBC Department of Psychiatry

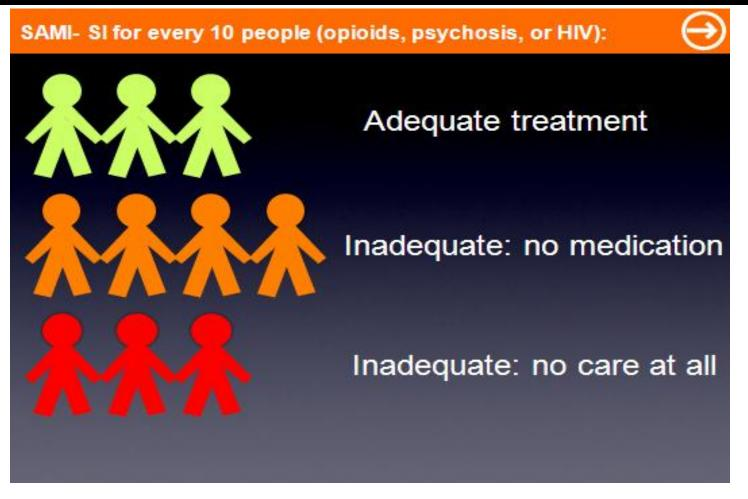
#### SRO Tenants - Mental Illness Clinically Diagnosed (2013) (n=293)

#### The Hotel Study (2013)

homelessness	67% experienced previous homelessness
mortality	4.83 standardized mortality ratio
addiction	95% substance dependence (62% injection drug use, 19% alcohol, 39% opioid, 82% cocaine and/or methamphetamine)
mental health	74% mental health prevalence (47% psychosis most common) 46% had a neurological disorder
physical and health conditions	18% HIV and 67% Hep C positive
multiple conditions	Median of 3 co-existent medical illnesses per person

# The Hotel Study UBC Department of Psychiatry/PHSA

#### SRO Tenants - Clinically Diagnosed (2013) (n=293)





# The Hotel Study UBC Department of Psychiatry/PHSA

SRO Tenants - Clinically Diagnosed/Tested (2013) (n=293)

#### DTES SROs and St Paul's Hospital ER visits



- SPH ER visits 2011/12 = 72,824 or 200/d
  - Estimate 21/d from 5500 SRO in DTES = 10% of daily visits
- Physical chief complaint = 65,479 or 179/d
  - Estimate 15/d from 5500 SRO in DTES = 8% of daily visits
- Mental health / addictions = 7345 = 20/d
  - Estimate 6/day from 5500 SRO in DTES = 30% of daily visits



### Summary of Situation

- 6,000 SRO tenants (5,500 in DTES) and 1,600 street & sheltered homeless
- Around 70% are seriously addicted and/or seriously mentally ill (SAMI) and many have had injury to brain (physical, drug induced, or medical cause)
- Based on the Hotel Study, 30% receive no care;
   30% receive inadequate care
- This cohort never admitted to Riverview or any tertiary mental health facility
- Frequent involvement with police, corrections and emergency care systems

### **Key Links**

Vancouver Police Department publication: Vancouver's Mental Health Crisis: An Update Report

http://vancouver.ca/police/assets/pdf/reports-policies/mental-health-crisis.pdf

Mental Health Commission of Canada - At Home/Chez Soi <a href="http://www.mentalhealthcommission.ca/English/nodde/770">http://www.mentalhealthcommission.ca/English/nodde/770</a>

UBC Department of Psychiatry - The Hotel Study: Multimorbidity in a Community Sample Living in Marginal Housing

http://ajp.psychiatryonline.org/article.aspx?articleID-1725886

City of Vancouver

http://www.vancouver.ca/housing

