2025 Supportive Housing Capital Grants Info Session

November 28, 2024

SROs & Supportive Housing Team, Housing & Homelessness Services

Tanya Fink, Social Planner II Bindy Grewal, Planning Assistant



City of Vancouver: 2025 Supportive Housing Capital Grants



Today's Session

1. Introduction 20 min

2. The Application System 10 min

- a. Making an Account
- b. Getting to the Application
- c. General Guidance

4. Your Questions 30 min

November 28, 2024



SHCG: Overview



Purpose

- Funding for small capital grants to beautify, improve, complement, or enhance existing building(s) and/or their amenities
- Focus on extending the life or increasing the service capacity/value of a supportive housing asset (building)
- Benefit residents of supportive housing

Details

- Up to \$25,000
- Grant approval is expected in April 2025

Additional Info

- The applicant is not required to provide matching funding, but must demonstrate that all project costs are accounted for
- Grant funds cannot be used for staffing costs, honoraria, or similar disbursements
- A summary report will be required when the project is complete



SHCG: Eligibility



Eligible applicants need to operate Supportive Housing sites in Vancouver, which are broadly defined as social housing with onsite staff supports, including permanent, temporary or leased buildings.


- This includes housing such as Temporary Modular Housing (TMH)
- More detailed definition on next slide

Applicant needs to be a:

- Registered Non-Profit Society,
- Registered Charity, or
- First Nations Band

The application should meet the goals and objectives of the Supportive Housing Capital Grant Program as described in the Guidelines (available on the Supportive Housing Capital Grants web page).

https://vancouver.ca/people-programs/supportive-housing-capital-grant-program.aspx



SHCG: Definition of Supportive Housing




Supportive housing refers to subsidized rental units operated by non-profit providers who offer on-site supports and referrals to stabilize tenancy for people at risk or coming out of homelessness.

Eligible Applicants Should Offer at Least 2 of the Following On-Site Supports:

- meal program
- home care/help with daily living
- counselling/peer support
- life-skills training
- employment services
- access to health/mental health/medical supports
- access to addiction services
- community connection and social events
- on-site support staff to provide referrals/connections to off-site services such as primary health care, mental health, or substance-use services

People who are eligible for supportive housing have low incomes, need some support services to live independently, and are at risk or coming out of homelessness.





SHCG: Capital Improvements

"Anything that extends the life or increases the service capacity/value of an asset (building)."

- Repair or upgrade a facility to meet health and safety rules
- Build, renovate, or expand a facility to improve or expand your organization's services
- Improve public space to enhance social connections
- Conduct a planning or feasibility study
- Proposals should identify a specific need from the operator or residents of a supportive housing building and describe how
 the capital project would extend the life or increase the service capacity/value of the asset and benefit those living in
 supportive housing

Examples of such projects include:

- Landscaping: outdoor furniture, planter boxes, BBQs, amenity equipment, painting, accessibility improvements
- Building amenities: awnings, window coverings, fans, portable A/C, indoor recreation equipment
- Security: lighting, fencing, enhancements for safe consumption space
- Planning: consultants, research

Note: If you are funded by BC Housing, check with them to see if it is part of their regular capital maintenance funding first.

SHCG: Phased Application Process



Phase 1

- Statement of Intent (optional)
- Staff guidance
 - Eligibility
 - Project scoping
 - Permit times
 - Application
 - Quotes/documentation needed

Phase 2

Submit Grant Application

Letter of Intent



- A brief and optional, one-page (max.) statement explaining the capital improvement, why it is important, and how much it will cost:
 - Project Description
 - Statement of the Capital Need: Why does your organization need this capital improvement?
 - Anticipated Capital Purchases: What needs to be purchased in order to make this happen?
 - **Estimated Budget:** A preliminary estimate of the capital cost and any labour involved in the construction or installation of the improvement.
 - **Timeline:** What is your anticipated timeline for the project to begin and complete? Projects should be completed within 12 months from disbursal
 - Applicants must **email** the Statement of Intent to supportivehousing@vancouver.ca and put "2025 SHCG Statement of Intent" in the subject line
 - Deadline for submission is December 15, 2024

SHCG: Timeline



January 6-17, 2025	Phase 1: Staff Feedback
--------------------	-------------------------

January 20-February 3, 2025 Phase 2: Grant Application

February 5-26, 2025 Review and Adjudication Period

March-April 2025 Council Report Preparation

Recommendations to Council Decision

Disbursements

April 2025

May 2025

SHG: Evaluation



Demonstrate the following:

- Full eligibility (non-profit status, Vancouver location, definition of supportive housing etc.)
- An extension of the life of or increased service capacity/value of a supportive housing asset
- Benefit people living in supportive housing
- Outline achievable deliverables
- An acceptable budget
- Project schedule (to be complete within 12 months of disbursement)



VanApply



VanApply

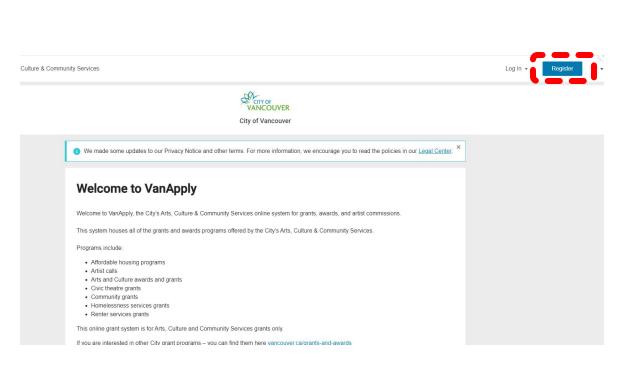
• The City of Vancouver's Grant Management System

https://vanapply.vancouver.ca/



VanApply: Entering the System to Apply





Go to https://vanapply.vancouver.ca/

You need to create a profile in order to apply for the Supportive Housing Capital Grant <u>if you have not</u> <u>applied for a City of Vancouver grant in the past.</u>

To do so, click the 'Register' link in the upper right hand corner outlined in red.

If you already have a Van Apply profile, log into your organization's account.

A helpful guide can be found at:

https://vancouver.ca/people-programs/vanapply-online-grant-application-system.aspx

SHCG Guidelines on Supportive Housing web page as well https://vancouver.ca/people-programs/supportive-housing-capital-grant-program.aspx

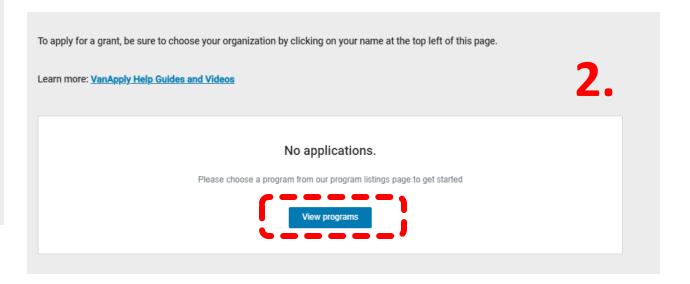
Making an Account



Apply[®] Register for an applicant account Welcome to VanApply! New user of a registered organization? Instead of registering using this form, contact your organization's primary VanApply administrator for delegated access to your organization's profile. For help: email vanapply@vancouver. Register with First name Last name Email Password 0

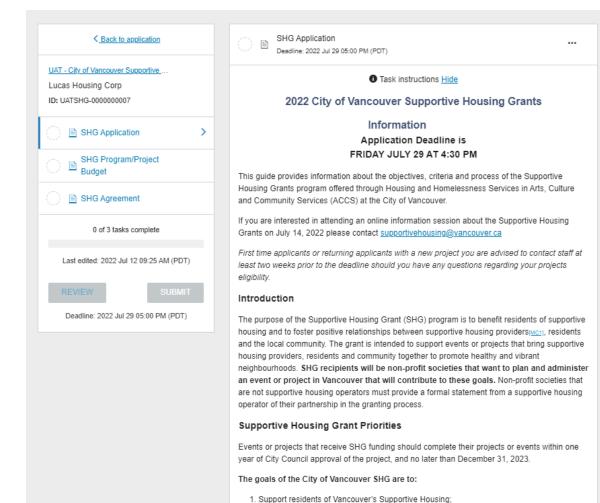
Registration

- Select Register as an Organization. To do so, click the button outlined in red to the left.
- Then click *View Programs* as outlined in **red** below.



The Application: General Guidance





Support events or projects to foster connection between supportive housing providers,

Build greater understanding of the role of supportive housing in Vancouver;

To bolster/elevate the voices and experiences of supportive housing residents

residents and the neighbouring community;

Things to Note

- If you are partnering with another organization, make sure to answer all questions on behalf of YOUR organization (not the partner organization)
- When you're done completing a form you can either click Save & Continue Editing or Mark as Complete
- Choosing Save & Continue Editing will allow you to exit and return to the main screen with a partially completed application that you can access later.
- Choosing Mark as Complete will check your form for errors and may require you add information or fix formatting before completing.



If you are having difficulty with some aspect of the application,

We are here to help!

Questions?



For questions or more info: supportivehousing@vancouver.ca





Q&A





Thank you!

supportivehousing@vancouver.ca

